

Warewashing green&clean multi-rinse Rack Type, Ventless heat pump, ZERO LIME Device, electric, 200r/h,left>right

ITEM #		
MODEL #		
NAME #		
SIS #		
AIA#		



535007 (EMR20NELV)

Multi Rinse Rack Type
Dishwasher, 200 racks/hour,
electric, Left'> Right, ventless
heat pump, medium prewash, constant rinse, self
cleaning, ZERO LIME
Device, CLEAR BLUE
Filtering System, WASHSAFE CONTROL, touch
screen, variable speeds,
insulated doors, W

Short Form Specification

Item No.

Unit to be multi-rinse rack type dishwasher. Operating direction left to right or right to left. Featured built-in Ventless Heat pump captures energy from the extracted air to heat up incoming cold water to wash tank and boiler. ZERO LIME device automatically de-scales the whole hydraulic circuit and all washing & rinsing chambers. Multi-rinse area with built-in Wash-Safe Control system and rinse booster pump augrantees constant rinse pressure. CLEAR BLUE filtering system removes majority of soil from the wash water to ensure clean water for long time. Included medium pre-wash zone works with cold water of max. 40°C. Maximum Water Contact (MWC) wash arms are positioned along the full length of the wash tank. Powerful wash pump and specially designed wash spray arms guarantee cleaning. Washing is done with water circulating at 55-65°C. Final rinsing is done with clean water heated up to 85°C that is re-used in several phases in pre-rinse at around 70°C. Multi-rinse with double rinse tanks and multi rinse arms re-uses rinsing water several times to ensure hygiene on washed wares. Constant 0.4 liter/ rack rinse water consumption of cold water in any conveyor speed. Three conveyor speeds are selectable by the operator, one for maximum capacity, one compliant to DIN 10510 and one certified according to NSF/ANSI 3. Intuitive touch screen control panel provides easy communication on different levels. Easy drain of water done through control panel. Standard end of the day self cleaning cycle and sanitation cycle both including internal side of the door. Modularity allows split delivery, customization and upgrade on-site and over time.

APPROVAL:

Main Features

- CLEAR BLUE filtering system removes soil from the wash water providing cleaner water and highly active detergent thus ensuring better washing performance and lower running costs.
- Built-in WASH-SAFE CONTROL system raises water temperature to 85°C to sanitize the rinse water. No external boiler is required. Built-in air break and rinse booster pump ensure constant temperature and pressure throughout the rinsing cycle regardless of the inlet water condition.
- Deep drawn pressed wash tank with fully rounded corners, sloped towards the drain to prevent dirt build up provides fast drainage in only a few minutes. Pressed wash tank with no welded points offer a guaranteed water tight solution.
- Maximum capacity per hour of 200 racks easy to switch to DIN 10510 or NSF ANSI 3 compliant speed.
- Three conveyor speeds can be selected through the control panel by the operator and customized on site
- Pre-wash section uses cold water so food remains are not "baked" onto the plates in order to have better pre-wash performance.
- Maximum Water Contact (MWC) wash arms are positioned along the full length of the wash tank.
- Multi-rinse arms in combination with double rinse tanks re-use final rinsing water in several phases to ensure hygiene and complete detergent removal on the washed wares.
- Built-in drain valve in the tanks allows automatic dump and fill to refresh the water in the tank without any interruption of the washing process.
- Intuitive touch screen control panel features userfriendly display to easily operate the machine and to monitor machine status. Three different levels of interaction are available each show relevant messages and information to the operator, the general maintenance staff and the authorized service partners.
- Automatic drain, clean and sanitize cycles featured as standard. The internal chambers, including the internal doors are completely cleaned or sanitized avoiding bacteria proliferation for maximum hygiene and reducing manual work/ time for operator.
- Self-draining wash pumps provide maximum hygiene and all wash and rinse zones drain automatically at the push of a button.
- All internal components: wash and rinse arms, tank filters, curtains can be easily removed for cleaning.
- IP25 protection against water jets, solid objects and small animals (larger than 6 mm).
- Large counter balanced inspection doors allow unrestricted all-round access to the wash and rinse area. Door is insulated with injected foam. This adds strength as well as reduces noise and heat
- Adjustable feet for full access underneath the machine for cleaning.
- Splashhoods at both entrance and exit avoid water spilling outside the machine.
- Unit equipped with USB port making it simple to





Warewashing green&clean multi-rinse Rack Type, Ventless heat pump, ZERO LIME Device, electric, 200r/h,

read data such as machine identification, counters and consumption, components, devices and alarm logs. Machine parameters can be uploaded and downloaded and firmware updated.

 Automatic back-up mode is activated when a failure occurs. Guided troubleshooting for fast fixes including 300 Optional Accessories precises notifications and 23 easy-to-follow processes.

Construction

- Modularity design allows the machine not only be Medium pre-wash zone for disassembled for delivery and re-assembled at customer's site, but also to be customized and upgraded on-site and
- All main components made in heavy duty anti-corrosive 304 type stainless steel: external front, side panels and internal chambers, wash and rinse arms, doors and rack transportation system.
- Dishwasher structure is held together with a solid 50 x 50 mm stainless steel frame to provide long-term sturdiness.
- All electric components are put in one IP65 central box isolated from water and steam to ensure high reliability.
- External pre-arrangement for inlet water, drain water, Kit to adapt motorized table with detergent & rinse aid connections for fast and easy installation on both sides of the unit.
- The unit is built on modularity concept for easy to add prewash, wash and up to 2 dryer modules onsite.
- Table-to-table length, 2340mm.

Sustainability

- Built-in Ventless Heat Pump transfers the heat captured from the extracted air to heat up incoming cold water to both fill the water tank and rinse, thus saving significantly • Kit water softener for Rack Type energy. The humidity, volume and temperature of the exhaust air is reduced dramatically at the same time so no • ventilation hood is needed for the machine (depending on local regulation and condition in compliance with VDI 2052).
- ZERO LIME Device as a fully automatic cycle ensures total scale removal from the boiler, the hydraulic circuit, the washing chamber and the rinsing chamber allowing . ultimate performances and lower energy consumption thanks to highly efficient heating elements.
- Multi-rinse technology guarantees rinse water consumption of 0.4 liters/rack regardless of the conveyor speed to ensure low energy, water, detergent and rinse aid consumption.
- All chambers without internal pipes and therefore no hidden dirt traps.
- Auto-start/stop equipped in different zones ensures that the zone runs only when a rack is passing through it. This reduces water, energy, chemical consumption and noise.

Included Accessories

•	1 of Kit delime for rack type	PNC 865282
•	1 of Kit water meter	PNC 865286

- Medium hot air blower zone without PNC 534056 door for green&clean Multi Rinse Rack Type Dishwasher PNC 535033
- green&clean Multi Rinse Rack Type Dishwasher with Ventless Heat Pump, ZERO LIME Device, WRAS/Watermark approval
- Large pre-wash zone for green&clean PNC 535035 \Box Multi Rinse Rack Type Dishwasher with Ventless Heat Pump, ZERO LIME
- Device, WRAS/Watermark approval. • Medium drying zone with door for PNC 535038 green&clean Multi Rinse Rack Type Dishwasher

PNC 865232 green&clean Rack Type - Europe, UK, M.E., Africa, Asia, Latin America, Oceania

dishwasher

- Inclined extension table for roller PNC 865253 conveyor
- Inclined extension table for splash PNC 865254 hood
- Kit to convert pre-wash module to PNC 865281 wash module PNC 865284
- Kit electronic connection for PNC 865290 motorized table and remote pre-wash module
- Kit of splash panel to change on the splash hood for 90° and 180° curve PNC 865291
- HACCP cable connection for Rack PNC 865490 Type dishwasher
- Kit water softener and reverse osmosis PNC 865494 for Rack Type Dishwasher
- Ethernet board (NIU-LAN) for PNC 922696 \Box green&clean Rack Type Dishwashers



Warewashing green&clean multi-rinse Rack Type, Ventless heat pump, ZERO LIME Device, electric, 200r/h,

Electric

Supply voltage:

535007 (EMR20NELV) 380-415 V/3N ph/50 Hz

Default Installed Power: 24.3 kW Electrical power min: 17.3 kW

When the machine runs at DIN 10510 compliant speed.

Energy consumption: 19.4 kWh

At average working conditions.

Wash tank heating

7 kW elements:

Triple tank heating

elements: 3.5 kW Boiler heating elements: 5 kW Wash pump size: 1.5 kW

Rinse pump size (final, duo,

triple): 0.55 / 0.32 / 0.32 kW

Water:

Inlet water line size: G 3/4" Inlet cold water line size: G 3/4" Drain line size: 50_{mm} Inlet water supply pressure: 2-6 bar

Inlet water supply temperature (wash and

5 - 65°C rinse):

The higher the temperature, the faster the warm-up.

Recommended temperature: 50°C.

Inlet water supply

temperature (rinse and pre-

5 - 30 °C wash):

Inlet water supply hardness: 0-14 °fH / 0-8°dH

When below 7°fH/4°dH special detergent and rinse aid

are needed

Flow rate of wash pump: 500 l/h Peak rate of drain flow: 1.8 I/s 70 I Wash tank size: 20 I Duo rinse tank size: Triple rinse tank size: 20 I

Rinse water consumption:

Key Information:

Productivity per hour (max.

speed):

Productivity per hour (DIN

compliant speed):

Productivity per hour (NSF

compliant speed):

Wash Temperature:

55 - 65 °C Duo rinse temperature: 75-80 °C Final rinse temperature: 85 °C

Triple rinse temperature: 70 - 75 °C External dimensions, Width: 2940 mm

For transportation purpose only, the height can be reduced to 2000mm by adjusting the feet and removing the fan on the top.

200 racks/3600dishes

148 racks/2664 dishes

130 racks/2340 dishes

External dimensions, Depth: 895 mm External dimensions, Height: 2100 mm

For transportation purpose only, the depth can be reduced to 795mm by removing the control box and the door handles.

Height with door open: 2100 mm Charging hole size (width): 530 mm Charging hole size (height): 490 mm

Net weight: 733 kg 800 kg Shipping weight: 2260 mm Shipping height: Shipping width: 1040 mm 3100 mm Shipping depth: 7.29 m³ Shipping volume: Reference norm used to measure the noise: IEC60335-2-58 annex AA.

Table to table distance: 2940 mm

Air Emission:

700 / 0 m³/h Air flow (top, exit): Air temperature: 24.5 - 0 °C 95 / 0 % r.h. Air humidity (top, exit):

The data is measured at exhaust points at 25°C and 60% r.h. ambient conditions, 18°C inlet water temperature and

refer only to the machine.

Latent heat: 3700 W Sensible heat: 3400 W

According to VDI 2052, this model does not require any

dedicated ventilation hood.

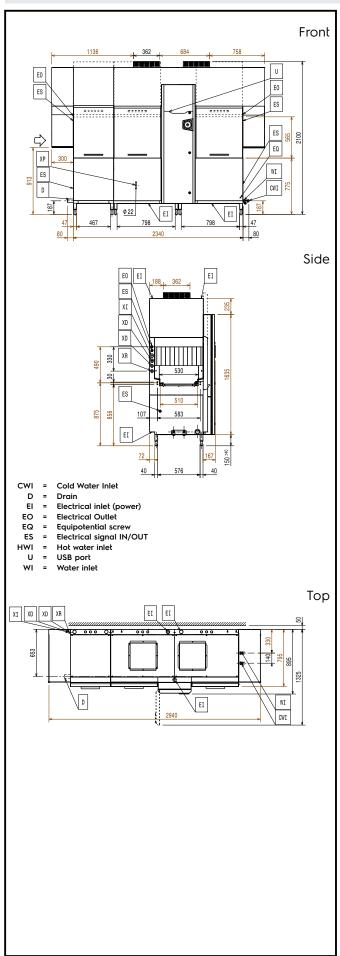
General ventilation for the room should still be provided in accordance with UNI ISO EN 7730 norm, VDI 2052 guideline and DW/172 UK regulation or local regulations.

Sustainability

Rinse water consumption at

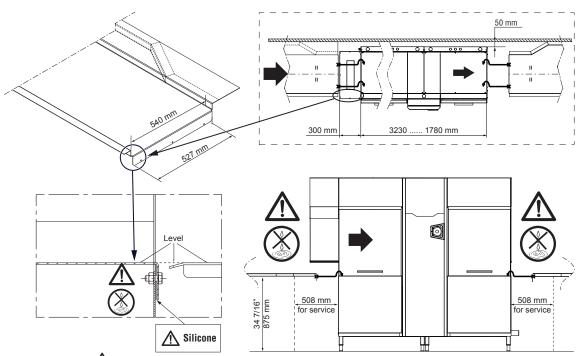
80 l/h max. speed: Noise level: <62 dBA



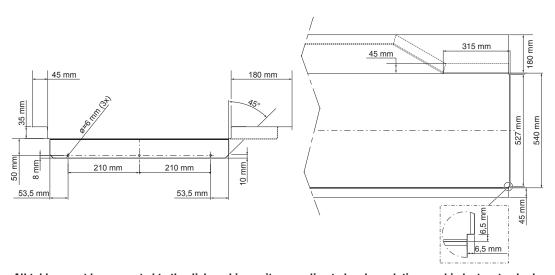




RECOMMENDED TABLE CONNECTION



Apply silicone between the machine and the table and make sure that there are not any water leakages.



All tables must be connected to the dishwashing units according to local regulations and industry standards which may differ from the recommendations herein suggested. Electrolux Professional is not liable for any failure in complying with local design standards.

> DOC. NO. 59566N600 EDITION 02.2017







